TRAÇABILITE INDUSTRIELLE





Lecteur laser DS 4800



















APPLICATIONS

- Automated warehousing
- Reading on pallets
- Picking systems
- Automated shop floor
- Items and parts tracking
- Process control systems
- Outdoor application (Subzero models)
- Frozen industry (Subzero models)
- Cold Storage Environments

ADVANTAGES

- Performance optimization and extended reading area through smart focus adjustment
- DIGITECH™ technology permits full software control over signal processing parameters. Scanner setup can therefore be optimized simply loading optimized software recipes, thus enabling excellent performance in all reading conditions
- Improved reading rate on low contrast barcodes and excellent performance at high skew angles
- ACR4™ reconstruction technology increases the maximum tilt angle and overall read rate on damaged barcodes
- Overall cost reduction and simple network wiring thanks to ID-NET™ high-speed connectivity
- Extended Fieldbus and Ethernet connectivity through a complete range of modular connection boxes and accessories
- \bullet Subzero versions extended operating temperature range $-35\ +50\ ^{\circ}\text{C}$

HIGHLIGHTS

- Smart Focus adjustment for flexible reading area selection
- DIGITECH™ technology allows excellent reading performance
- ACR4™ reconstruction technology improves reading of damaged barcodes
- Linear and Oscillating Mirror versions
- X-PRESS™ interface for easy and intuitive scanner setup
- Easy setup through multilanguage Genius™ software tool
- ID-NET™ embedded interface for high-speed communication networks
- Multilanguage display improves scanner monitoring and diagnostics
- Total ambient light immunity thanks to high frequency laser modulation
- IP65 rugged industrial housing
- Subzero version for low temperature environments

GENERAL DESCRIPTION

DS4800 features excellent reading performance satisfying all main identification needs of manufacturing plants, especially in automated shop floor and automated warehousing applications.

Through smart focus adjustment, DS4800 allows to optimize the reading performance based on reading distance. Thanks to DIGITECH™ technology and optimized reading recipes, DS4800 provides excellent reading performance on low quality and low contrast barcodes as well as at high skew angles.

DS4800 is equipped with the innovative X-PRESS™ Human Machine Interface, granting easy scanner installation and maintenance. This interface clearly presents status and diagnostic information by means of a five LED bar graph, while the single multi-function key gives immediate access to relevant functions such as Test Mode, Auto Setup, Auto Learn and Focus Adjustment.

Thanks to subzero models, DS4800 can operate smoothly down to -35°C. Internal heater and de-frost window heater assures correct operation anywher in the allowed -35 + 50 °C range.

With its rugged construction, IP65 protection class, 0 to 50°C operating temperature range temperature and total ambient light immunity, DS4800 is the ideal product for industrial applications.












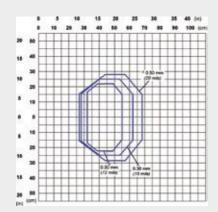
READING DIAGRAMS



DS4800-1000 Focus Distance 30 cm/11.81 in (Near)

CONDITIONS		
Code	=	Code 128
PCS	=	0.90
Pitch angle	=	0°
Skew angle	=	15°
Tiltangle	=	0° to 30°
* Scan Speed	-	800 scans/sec.
* Reading Condition	=	Standard
* Reading Mode	-	Linear


^{*} Parameter selectable in Genius™



DS4800-1000 Focus Distance 40 cm/15.75 in (Medium)

=	Code 128
=	0.90
=	0°
=	15°
=	0° to 30°
=	800 scans/sec.
=	Standard
=	Linear
	= = = = = =

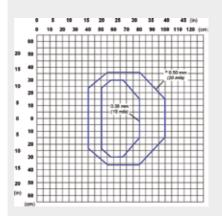
^{*} Parameter selectable in Genius™



DS4800-1100 Focus Distance 40 cm /15.75 in (Medium)

CONDITIONS		
Code	=	Code 128
PCS	=	0.90
Pitch angle	=	0°
Skew angle	=	15°
Tiltangle	=	0° to 30°
* Scan Speed	=	800 scans/sec.
* Reading Condition	=	Standard
* Reading Mode	=	Linear

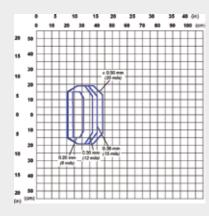
^{*} Parameter selectable in Genius™



DS4800-1000 Focus Distance 60 cm/23.62 in (Far)

CONDITIONS		
Code	=	Code 128
PCS	=	0.90
Pitch angle	=	0°
Skew angle	=	15°
Tiltangle	=	0° to 30°
* Scan Speed	=	800 scans/sec.
* Reading Condition	=	Standard
* Reading Mode	=	Linear

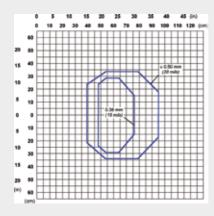
^{*} Parameter selectable in Genius™



DS4800-1100 Focus Distance 30 cm/11.81 in (Near)

		• •
CONDITIONS		
Code	=	Code 128
PCS	=	0.90
Pitch angle	=	0°
Skew angle	=	15°
Tiltangle	=	0° to 30°
* Scan Speed	=	800 scans/sec.
* Reading Condition	=	Standard
* Reading Mode	=	Linear

^{*} Parameter selectable in Genius™



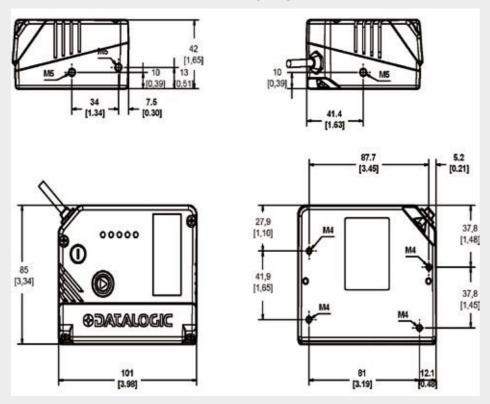
DS4800-1100 Focus Distance 60 cm /23.62 in (Far)

CONDITIONS		
Code	=	Code 128
PCS	=	0.90
Pitch angle	=	0°
Skew angle	=	15°
Tiltangle	=	0° to 30°
* Scan Speed	=	800 scans/sec.
* Reading Condition	=	Standard
* Reading Mode	=	Linear

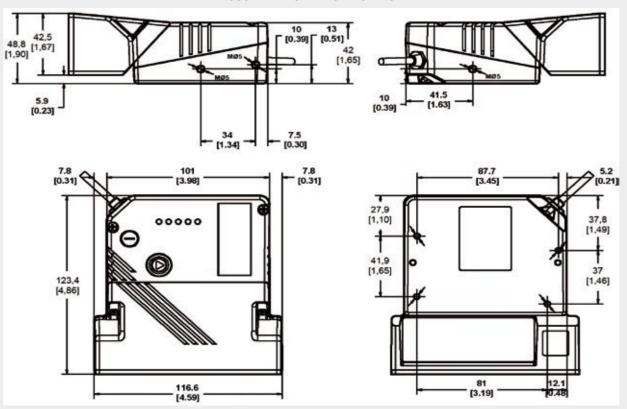
^{*} Parameter selectable in Genius™

DIMENSIONS

LINEAR MODELS



OSCILLATING MIRROR MODELS




mm / inch

DS4800

ELECTRICAL CONNECTIONS

All DS4800 models are equipped with a cable terminated by a 25-pin male D-sub connector for connection to the power supply and input/output signals.



25-pin Female D-sub Connector

25-PIN D-SUB MALE CONNECTO	OR PINOUT				
Pin	Name	Name		Function	
13,9	VDC		Power supply input voltage +		
25,7	GND		Power supply input voltage -		
1	CHASSI	CHASSIS		Cable shield connected to chassis	
18	I1A		External Trigger A (polarity insensitive)		
19	I1B	I1B		External Trigger B (polarity insensitive)	
6	I2A	12A		Input 2 A (polarity insensitive)	
10	12B		Input 2 B (polarity insensitive)		
8	01+		Output 1 +		
22	01-		Output 1 -		
11	02+		Output 2 +		
12	02-	02-		Output 2 -	
20	RX	RX		Auxiliary Interface RX	
21	TX	TX		Auxiliary Interface TX	
23	ID+	ID+		ID-NET™ network +	
24	ID-		ID-NET™ network -		
14,15,16,17	NC		Not Connected		
Pin	RS232	RS232	RS485 Full-Duplex	RS485 Half-Duplex	
2		TX	TX+	RTX+	
3	Main Interface Signals	RX	* RX+		
4	(SW selectable)	RTS	TX-	RTX-	
5		CTS	* RX-		

 $^{^{\}star}$ Do not leave floating, see DS4800 Reference Manual for connection details.



MODELS AND ACCESSORIES

MODELS	
Order No.	Description
931061318	DS4800-1000 ADJ FOCUS, LINEAR
931061321	DS4800-1100 ADJ FOCUS, OSCILLATING MIRROR
931061322	DS4800-1005 ADJ FOCUS, LINEAR, SUBZERO
931061325	DS4800-1105 ADJ FOCUS, OSC. MIRROR, SUBZERO
ACCESSORIES	
Order No.	Description
3ACC1837	BK-4000 L-SHAPE BRACKET (5 PCS)
3ACC1838	BK-4001 U-SHAPE BRACKET (5 PCS)

TECHNICAL DATA

MODELS	DS480	0-100X	DS4800-110X		
Dimensions	101 x 85 x 42 mm (3.97 x 3.33 x 1.65 in)		117 x 123 x 48 mm (4.60 x 4.84 x 1.89 in)		
Weight	580 gr. (20.46 oz.)		780 gr. (2	7.9 oz.)	
Case material	Aluminum				
Operating temperature	0 to 50 °C (32 to 122 °F)				
Storage temperature	-35 to 50 °C (-31 to 122 °F) for subzero models				
Humidity	90% non condensing				
Vibration resistance	IEC 68-2-6 test FC 1.5mm; 10 to 55 Hz; 2 hours on each axis				
Shock resistance	IEC 68-2-27 test EA 30 G; 11 ms; 3 shocks on each axis				
Protection class		IP65			
Light source		Visible laser diode (6	630 to 680 nm)		
Ambient light rejection		30000 L	UX		
Scanning speed		600 to 1000	scan/s		
Resolution		Up to 0.20 mm	ı (8 mils)		
Reading distance		Up to 1000 mm on 0.50 mi	m (20 mils) barcodes		
Depth of field		Up to 600 mm on 0.50 mn	ı (20 mils) barcodes		
Aperture angle	50 degrees				
Readable codes	Code 2/5, Code39, Code93, Code128, EAN/UPC, EAN128, Codabar, Pharmacode, Plessey, ISBT128				
Multilabel reading	Up to 10 different symbologies during the same reading phase				
	Main port RS232/RS422/RS485 up to 115.2 Kbit/s				
Communication interfaces	Auxiliary port RS232 up to 115.2 kbps				
	ID-NET™ port up to 1 Mbps				
Connectivity modes	Pass Through, Master/Slave, Multiplexer				
Digital inputs	Two SW programmable, optocoupled, NPN/PNP				
Digital outputs	Two SW programmable, event driven, optocoupled				
		X-PRESS™ Human Ma	chine Interface		
Device programming		Windows™ based SW (Ger	iius™) via serial link		
		Serial Host Mode Progra	mming sequences		
Operating modes	'On-line', 'Serial On-line', 'Automatic', 'Continuous', 'Test', 'Verifier'				
User interface		X-PRESS™ Human Ma	chine Interface		
Oser Interrace	Pro	grammable Push Button, LEDs (Sta	ntus, Com, Trigger, Good, Rea	dy, Power On)	
Display	16 x 2 characters				
Laser classification		IEC 825-1 Class2; C	DRH Class II		
Laser control	Safety system to turn laser off in cases of motor slowdown or failure				
Motor control		Motor On/Off command string an	d Motor Speed SW programma	able	
	DS4800-1000	DS4800-1005	DS4800-1100	DS4800-1105	
Power supply	10 to 30 VDC	24 Vdc ± 10%	10 to 30 VDC	24 Vdc ± 10%	
Power consumption	6 W	28.8 W	7.5 W	32 W	

L'identification automatique fiabilisée



Check & Secure

Programmes applicatifs dédiés au contrôle et sécurisation de l'identification



Systèmes d'identification

Imprimantes, Etiquetage automatique, Logiciels, Lecture 1D/2D, RFID



Assistance & services

Accompagnement de vos projets et maintenance de vos installations



Etiquettes techniques

Conception et fabrication d'étiquettes, standards et transfert thermique

